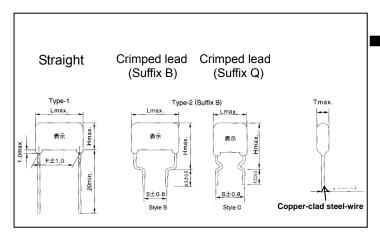


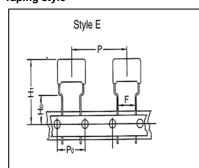
\*In case of applying voltage in alternating current (50 Hz or 60 Hz sine wave) to a capacitor with DC rated voltage, please refer to the page of "Permissible voltage (R.M.S) in alternating current corresponding to DC rated voltage".

■Dimensions in mm (not to scale)

Packaing Specifications for Bulk Package



## Taping Specifications for Automatic Insertion Taping style



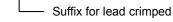
\*Refer to the page of taping specifications.

## Packaging Specifications

Туре	Rated	Cap. Range		Та	ping S					
	voltage	(uF)	AD	AS	В	С	D	Е	Packing	Suffix
ECWH(A)	800 VDC	0.010 to 0.047						0	Ammo	RHA

## Rating, Dimension & Quantity / Ammo Box Type ECWH(A) Rated voltage : 800 VDC

Part No.	Capacitance (µF)	Dimensions (mm)									Quantity
		L <sup>max</sup>	T <sup>max</sup>	H <sup>max</sup>			F		3		Ammo
				Straight	Crimped lead (Suffix B)	Crimped lead (Suffix Q)	Straight	Crimped lead (Suffix B)	Crimped lead (Suffix Q)	Φd	7.5mm
ECWH8103HA()	0.010	15.4	5.4	9.8	14.8	14.8	12.5	7.5	12.5	0.6	
ECWH8123HA()	0.012	15.4	5.8	10.2	15.2	15.2	12.5	7.5	12.5	0.6	
ECWH8153HA()	0.015	15.4	6.2	10.6	15.6	15.6	12.5	7.5	12.5	0.6	500
ECWH8183HA()	0.018	15.7	6.6	11.0	16.0	18.0	12.5	7.5	12.5	0.8	
ECWH8223HA( )	0.022	15.7	7.1	11.5	16.5	18.5	12.5	7.5	12.5	0.8	400
ECWH8273HA( )	0.027	15.7	7.6	12.0	17.0	19.0	12.5	7.5	12.5	0.8	400
ECWH8333HA( )	0.033	15.7	8.4	12.8	17.8	19.8	12.5	7.5	12.5	0.8	
ECWH8393HA( )	0.039	15.7	8.9	13.3	18.3	20.3	12.5	7.5	12.5	0.8	300
ECWH8473HA( )	0.047	15.7	9.7	14.1	19.1	21.1	12.5	7.5	12.5	0.8	



— Capacitance tolerance code

## Lead Spacing

Lead spacing

7.5 mm

Style

Е